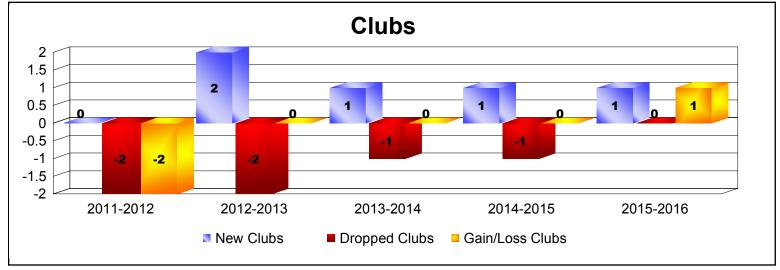
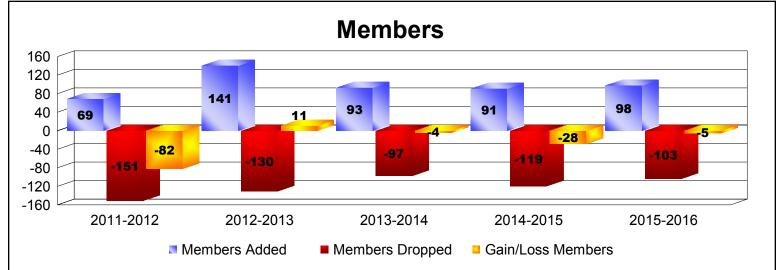
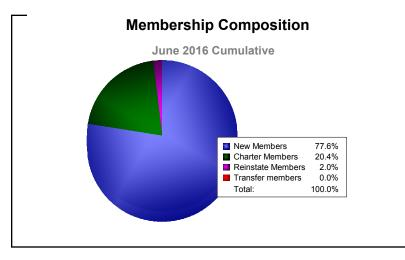
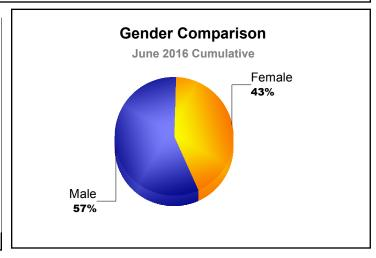
District O 4 As of June 2016 Cumulative

Year	New Clubs	Dropped Clubs	Gain/ Loss Clubs	New Members	Charter Members	Reinstate Members	Transfer Members	Total Member Added	Total Members Dropped	Gain/ Loss Members
2011-2012	0	-2	-2	53	0	6	10	69	-151	-82
2012-2013	2	-2	0	75	44	12	10	141	-130	11
2013-2014	1	-1	0	66	22	4	1	93	-97	-4
2014-2015	1	-1	0	65	22	1	3	91	-119	-28
2015-2016	1	0	1	76	20	2	0	98	-103	-5
Average	1	-1	0	67	22	5	5	98	-120	-22









MBR0065 Page 1 of 1 9/15/2016 10:46:44AM